

IMPORTANT NOTICE

The following document is NOT comprehensive for design, bidding, or installation when used in isolation. Please refer to all related documents in their entirety for complete information regarding this ACM panel system. Such documents include, but may not be limited to, Technical Guides, Architectural Color Chart, Approved Materials List, Systems Guides, Technical Bulletins, Technical Data Sheets, CAD Drawings, Specifications, and Submittals. Visit LaminatorsInc.com for information on the latest documents regarding this panel system.

To consult directly with one of our Professional Engineers regarding our ACM panel systems, contact Laminators Technical Support between the hours of 8:00am – 5:00pm EST:

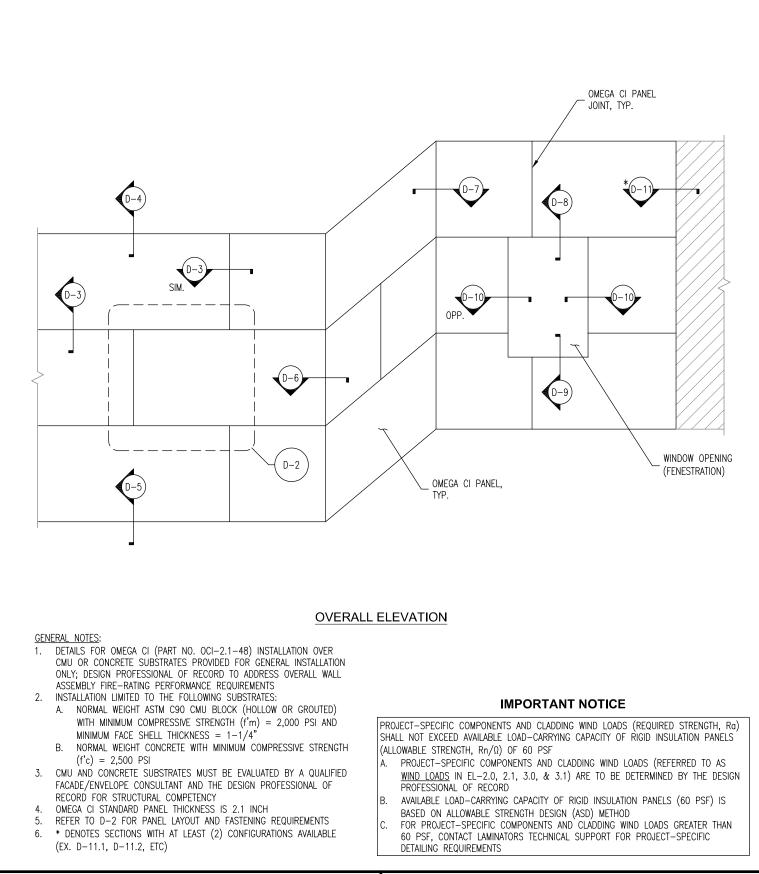
800.523.2347 LaminatorsInc.com engineering@laminatorsinc.com





DWG NO.	TITLE	REV DATE	REV	CHANGE FROM PREVIOUS REV
D-1	Overall Elevation	3/30/2020	00	
D-2	Layout and Fastening Requirements	3/30/2020	00	
D-3	Joint Detail	3/30/2020	00	
D-4	Top of Wall Detail	3/30/2020	00	
D-5	Base of Wall Detail	3/30/2020	00	
D-6	Outside Corner Detail	3/30/2020	00	
D-7	Inside Corner Detail	3/30/2020	00	
D-8	Window Head Detail	3/30/2020	00	
D-9	Window Sill Detail	3/30/2020	00	
D-10	Window Jamb Detail	3/30/2020	00	
	Vertical Edge Detail			
D-11.1	(Adjacent to New)	3/30/2020	00	
	Vertical Edge Detail			
D-11.2	(Adjacent to Existing)	3/30/2020	00	

DRAWING INDEX – OCI-CMU DETAIL SET (Rev 00, 03/30/2020)



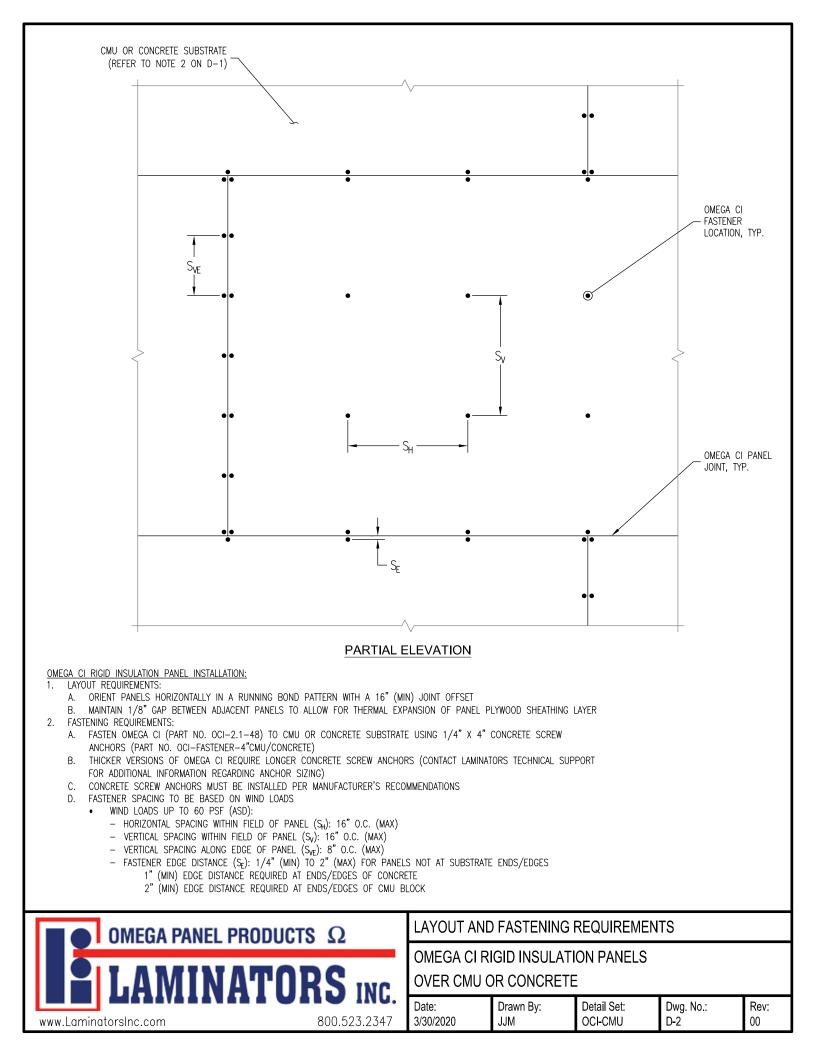


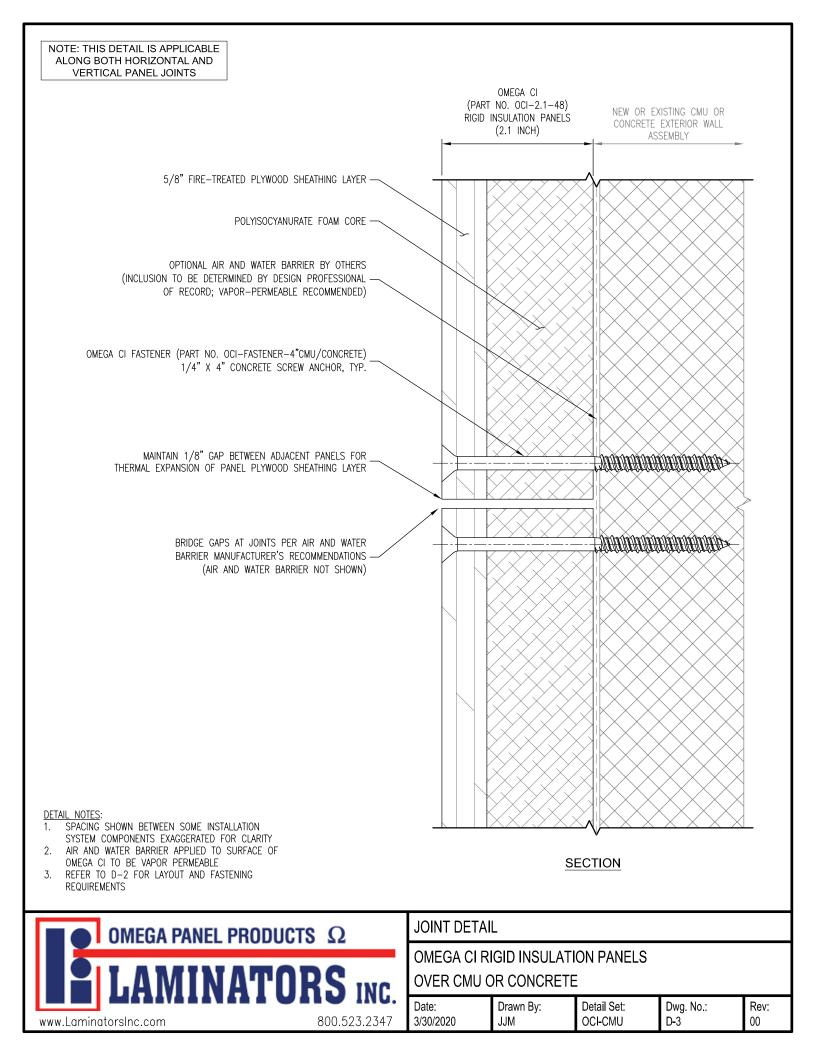
OVERALL ELEVATION

OMEGA CI RIGID INSULATION PANELS

OVER CMU OR CONCRETE

· · · ·	Set: Dwg. No.: Rev: CMU D-1 00
---------	--





 REFER TO D-3 FOR TYPICAL COMPONENTS NOT ANNOTATED 						
\square \square Omega Panel Products Ω	TOP OF WALL DETAIL					
LAMINATORS INC.	OMEGA CI RIGID INSULATION PANELS OVER CMU OR CONCRETE					
www.LaminatorsInc.com 800.523.2347	Date: 3/30/2020	Drawn By: JJM	Detail Set: OCI-CMU	Dwg. No.: D-4	Rev: 00	

REQUIREMENTS

3.

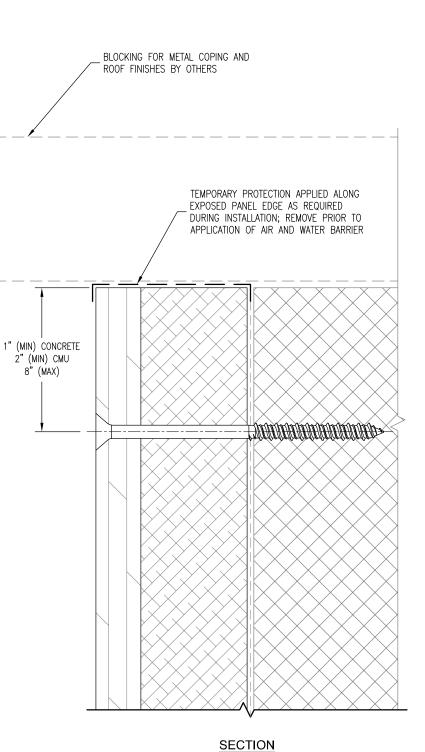
SPACING SHOWN BETWEEN SOME INSTALLATION 1.

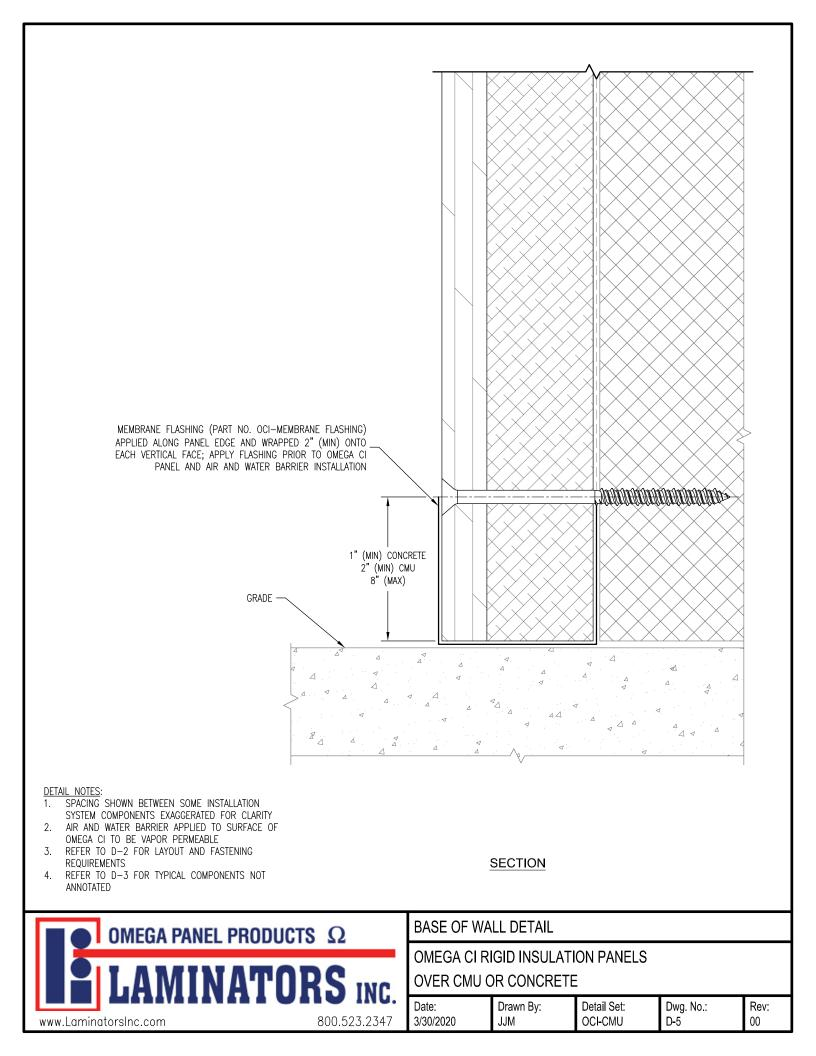
OMEGA CI TO BE VAPOR PERMEABLE

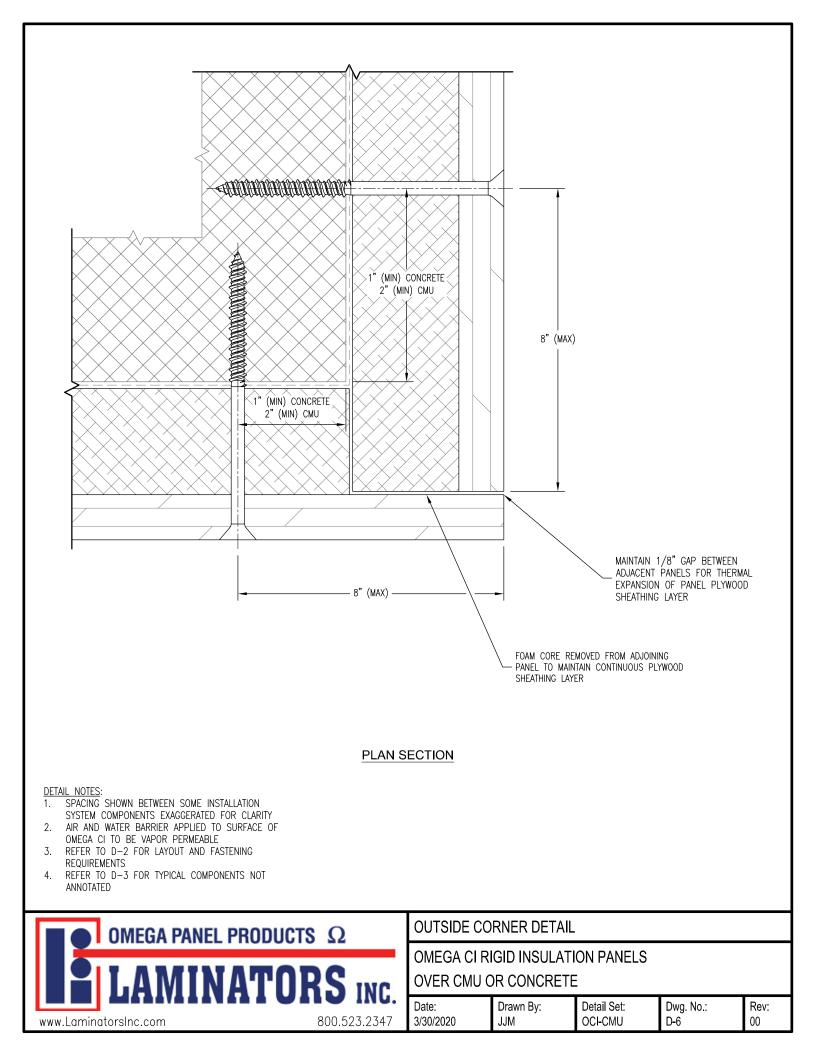
- SYSTEM COMPONENTS EXAGGERATED FOR CLARITY 2. AIR AND WATER BARRIER APPLIED TO SURFACE OF

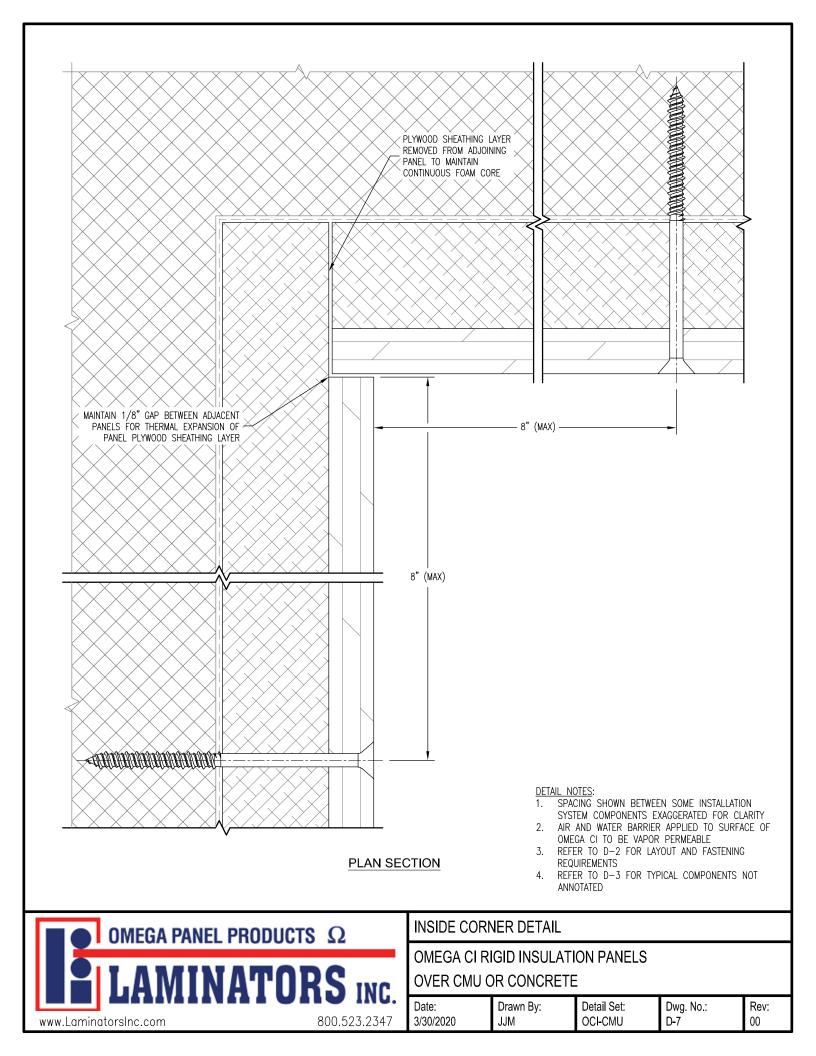
REFER TO D-2 FOR LAYOUT AND FASTENING

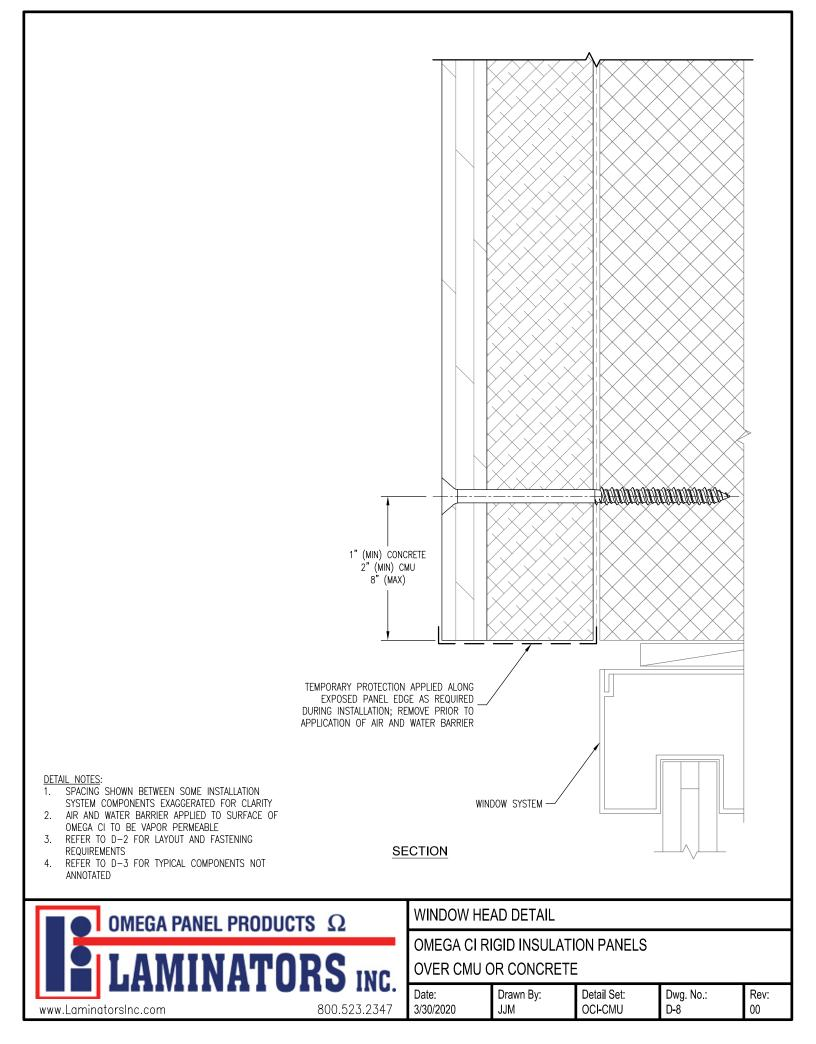
- DETAIL NOTES:











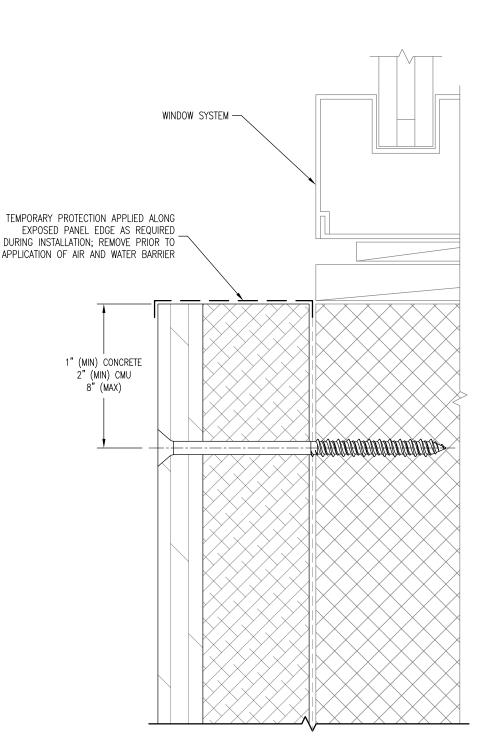
4. REFER TO D-3 FOR TYPICAL COMPONENTS NOT ANNOTATED							
\square \square Omega Panel Products Ω	WINDOW SILL DETAIL						
	OMEGA CI RIGID INSULATION PANELS OVER CMU OR CONCRETE						
LAMINATORS INC.	iii						
www.LaminatorsInc.com 800.523.2347	Date: 3/30/2020	Drawn By: JJM	Detail Set: OCI-CMU	Dwg. No.: D-9	Rev: 00		

- DETAIL NOTES: 1. SPACING SHOWN BETWEEN SOME INSTALLATION
- SYSTEM COMPONENTS EXAGGERATED FOR CLARITY

- AIR AND WATER BARRIER APPLIED TO SURFACE OF
- 2.

- OMEGA CI TO BE VAPOR PERMEABLE

- 3. REFER TO D-2 FOR LAYOUT AND FASTENING
- REQUIREMENTS



SECTION

